Diggers & Dealers 2020

Lake Rebecca Gold Project





ASX: AOP





Compliance Statements

This document has been prepared by Apollo Consolidated Ltd (ACN 102 084 917) (Apollo or the Company). No party other than Apollo has authorised or caused the issue of this document, or takes responsibility for, or makes any statements, representations or undertakings in this document. Presentation of general background: This document contains general background information about Apollo's proposed activities current as at the date of this presentation (Information). It is Information in a summary form only and does not contain all the information necessary to fully evaluate any investment. Further information on Apollo can be obtained from its website; www.apolloconsolidated.com.au Not investment advice: The Information provided in this presentation is not intended to be relied upon as advice to investors or potential investors and has been prepared without taking into account the recipient's investment objectives, financial circumstances or particular needs. Any investment decision should be made based solely upon appropriate due diligence and, if applicable, upon receipt and careful review of relevant offering documents. Recipients of this presentation are advised to consult their own professional advisers. An investment in any company, including Apollo, is subject to significant risks of loss of income and capital. Financial data: All dollar values are in Australian dollars (A\$) unless otherwise stated. Future performance: This presentation contains certain forward-looking statements. The words 'enticipate', 'believe', 'erpect', 'forecast', 'estimate', 'likely', 'intend', 'should', 'could', 'may,' 'target', 'plan' and other satements are not guarantees of future performance and involve known and unknown risks, uncertainties and other factors, many of which are beyond the control of Apollo, and its officers, employees, agents and associates, that may cause actual results to differ materially from those expressed or implied in such statements. Actual results, performance or outcomes may differ materially from a

Risks: An investment in Apollo's securities is subject to investment and other known and unknown risks, some of which are beyond the control of Apollo and Apollo's directors, employees, advisers or agents. Some of the risks associated with an investment in Apollo are set out in its Prospectus dated January 2012.

Competent Persons Statement

The information in this document that relates to Exploration Results is based on information compiled or reviewed by Mr Nick Castleden who is a director of the Company and a Member of the Australian Institute of Geoscientists. Mr Castleden has sufficient experience which is relevant to the style of mineralisation and type of deposit under consideration and to the activity which he is undertaking to qualify as a Competent Person as defined in the 2012 Edition of the 'Australasian Code for Reporting of Exploration Results, Mineral Resources and Ore Reserves'. Mr. Castleden consents to the inclusion in this document of the matters based on his information in the form and context in which it appears.

The information contained in this announcement that relates to Mineral Resource estimates for the Rebecca, Duchess and Duke gold deposits is based on information compiled by Mr. Brian Wolfe, an independent consultant to Apollo Consolidated Limited, and a Member of the AIG. Mr. Wolfe has sufficient experience which is relevant to the style of mineralisation and type of deposit under consideration and to the activity which he is undertaking to qualify as a Competent Person as defined in the 2012 Edition of the 'Australasian Code for Reporting of Exploration Results, Mineral Resources and Ore Reserves'. Mr. Wolfe consents to the inclusion in this announcement of the matters based on his information in the form and context in which it appears

Exploration results referring to the Rebecca Project have been previously prepared and disclosed by Apollo Consolidated Limited in accordance with JORC Code 2004. The Company confirms that it is not aware of any new information or data that materially affects the information included in these market announcements. The exploration results previously prepared and disclosed under the JORC 2004 have not been updated since to comply with the JORC Code 2012 on the basis that the information has not materially changed since it was last reported. The Company confirms that the form and context in which the Competent Person's findings are presented here have not been materially modified from the original market announcement. Refer to www.apolloconsolidated.com.au for all past releases and details on exploration results.

References to ASX Market Announcements

This presentation contains information, including exploration results from the Rebecca Project, extracted from the following ASX market announcements and reported in accordance with the JORC Code (2012): ASX: AOP releases: 26 August 2012, 28 September 2012, 8 October 2015, 1 September 2016, 9, 13, 20 & 24 October 2017, 15 January 2018, 12th April 2018, 7 May 2018, 17th July 2018, 13th & 30th August 2018, 21st September 2018, 15th October 2018, 17th December 2018, 15th March 2019, 21st May 2019, 12th, 18th & 27th June 2019, 5th August 2019, 3rd September 2019, 4th November 2019, 3rd December 2019, 6th January 2020, 15th March 2020, 16th April 2020 13th May 2020, 29th May 2020, 24th June 2020, 8th July 2020, 4th August 2020, 24th September 2020, 12th October 2020 and Mineral Resource release 10th February 2020.

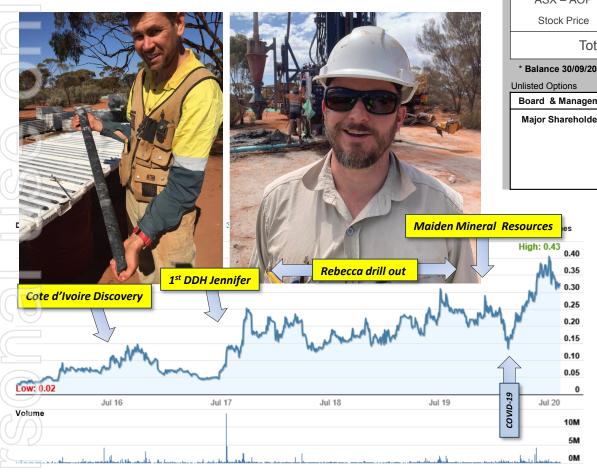
New information or Data

Apollo confirms it is not aware of any new data or information that materially changes the information included in the original ASX: AOP announcements, and in the case of Mineral Resource estimates, that all material assumptions and technical parameters underpinning the estimates continue to apply and have not materially changed from those in the relevant original announcement. Apollo also confirms that the form and context in which the Competent Persons' findings are presented have not materially changed from the original market announcement.

The Company



Active, well funded, value accretive explorer



ASX – AOP		Securities	Market Cap	Cash*	Enterprise Value		
Stock Price	A\$ 0.33	(million)	(million)	(million)	(million)		
Total	Total		A\$88.8 A\$19.8*		A\$69.0		
* Balance 30/09/2020							
Unlisted Options 18.05m			Ex price 13.5-32.5c	Exp 12/20-06/22			
Board & Management			12.2%				
Major Shareholders		Mr Yi Weng	15.0%				
	Yarrandoo Pty Ltd		9.4%	9.4%			
Capricorn Group			8.1%				
	1832 Ass	et Management	6.4%				

Experienced team & strong register

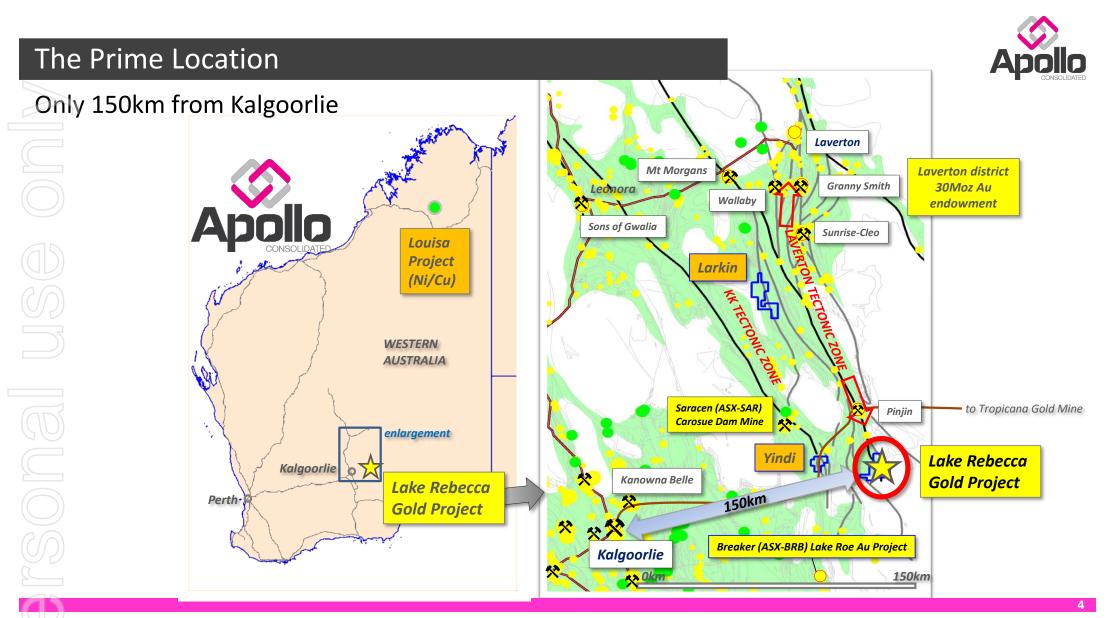
Roger Steinepreis *Chairman*. Lawyer and Chairman of Perth based corporate law firm, Steinepreis Paganin

Nick Castleden *Managing Director*. Geologist +20 years experience in mineral exploration and development including Mt Isa Mines, Perilya Mines, MPI Mines, LionOre, Breakaway Resources, Verona Capital, Chieftain Capital

Anthony (Tony) James Non-executive Director. Mining engineer +30 years experience in operations, project development and corporate including Carbine Resources, Atherton Resources, Mutiny Gold, Alacer Gold, Avoca Resources, MPI Mines, Delta Gold, and Newcrest

Robert Gherghetta *Non-executive Director*. CA with +20 years experience in natural resources, public practice and investment banking





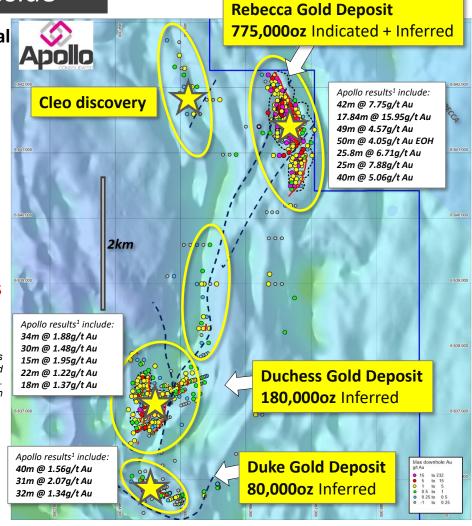
The Headline Asset: +1.0Moz & Exploration Upside

- 1.035 million ounce Indicated and Inferred JORC Compliant Mineral Resource^{1,2} constrained within optimised pit shells
- Endowment led by flagship Rebecca Deposit + Duke and Duchess
- Rebecca Mineral Resource of 775,000oz Au encompasses highergrade & robust Jennifer, Maddy and Laura structures
- 550,000oz (71%) of Rebecca Mineral Resource at Indicated status
- **Duchess** & **Duke** deposits to add valuable potential feed, straightforward **drill-out for conversion to Indicated status**
 - Mineral Resources OPEN & can be EXTENDED, 2020 drilling success
- Eleo emerging a possible new deposit

Note 1. Mineral Resources reported at 0.5g/t Au lower cut-off grade and are constrained within A\$2,250/oz optimised pit shells based on mining parameters and operating costs typical for Australian open pit extraction of deposits of similar scale and geology. All numbers are rounded to reflect appropriate levels of confidence. Apparent differences may occur due to rounding. For full details of the Maiden Rebecca Project Mineral Resources estimation please refer to ASX: AOP "+1Moz Maiden Resource at Rebecca "10th Feb 2020.

A 1.5% NSR royalty is held by an unrelated public company over mining tenure containing Mineral Resources

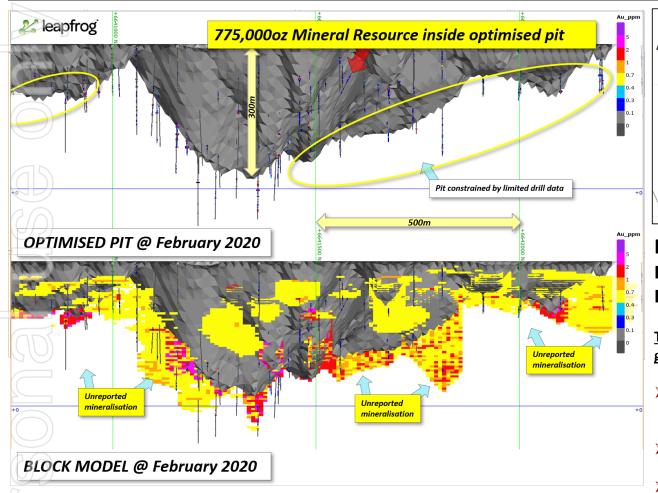
Note 2. For details of past Rebecca Project drilling and results please refer to ASX: AOP releases: 26 August 2012, 28 September 2012, 8 October 2015, 1 September 2016, 9, 13, 20 & 24 October 2017, 15 January 2018, 12th April 2018, 7 May 2018, 17th July 2018, 13th & 30th August 2018, 21st September 2018, 15th October 2018, 17th December 2018, 15th March 2019, 21st May 2019, 12th, 18th & 27th June 2019, 5th August 2019, 3rd September 2019, 1st October 2019, 4th November 2019, 3rd December 2019, 6th January 2020,15th March 2020, 16th April 2020 13th May 2020, 29th May 2020, 24th June 2020, 8th July 2020, 4th August 2020, 24th September 2020, 12th October 2020 and Mineral Resource report 10th February 2020

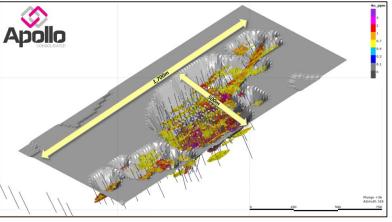




Rebecca Deposit – 1st Mineral Resources Feb 2020







Rebecca Deposit:

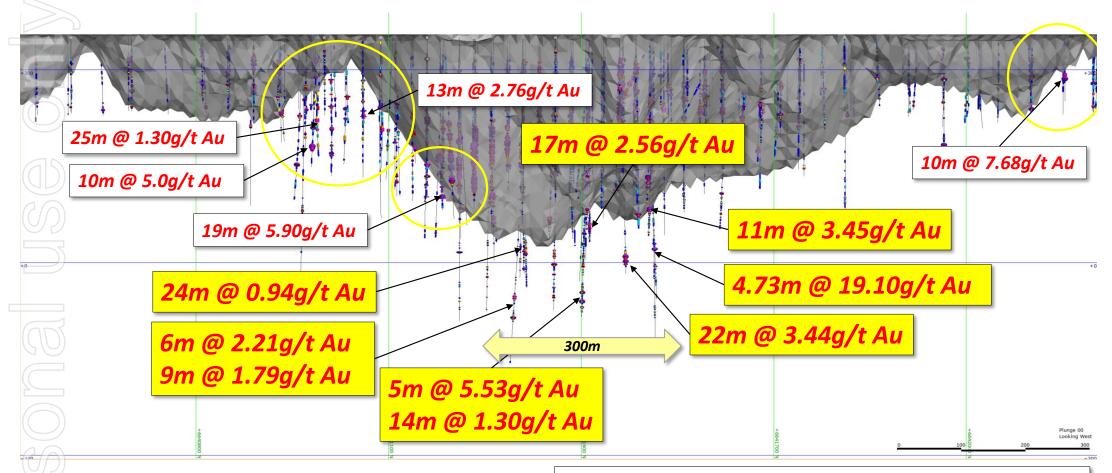
Indicated: 11.7Mt @ 1.5g/t Au for 550,000oz gold Inferred: 7.4Mt @ 0.9g/t Au for 225,000oz gold

<u>Total Indicated + Inferred: 19.1Mt @ 1.3g/t Au for 775,000oz</u> gold at 0.5g/t lower cut-off & within A\$2,250 pit shell

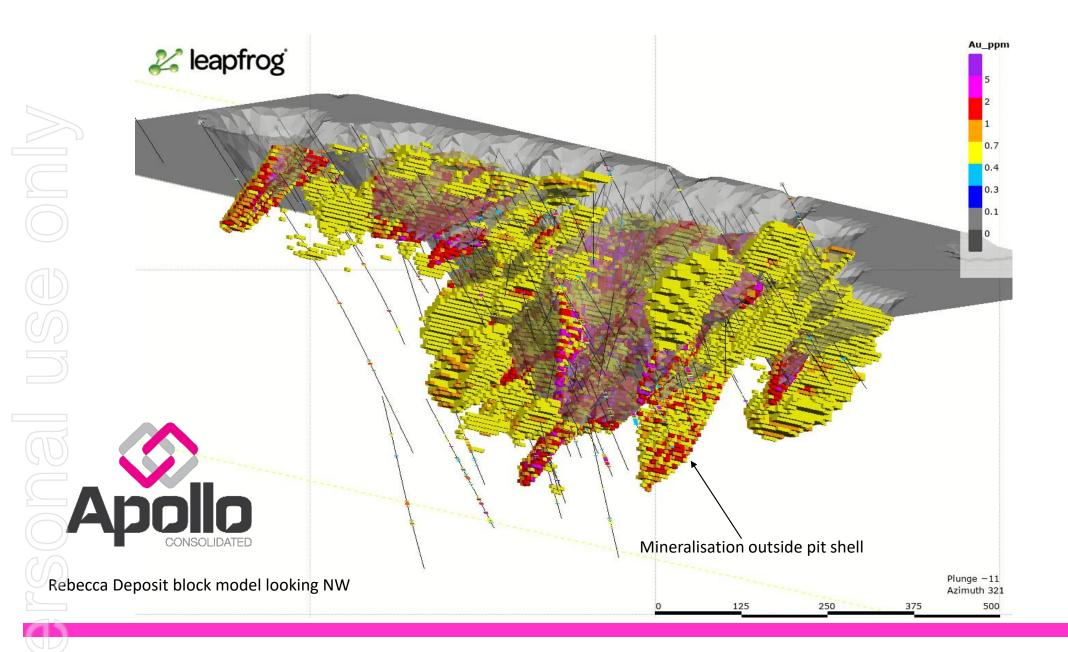
- Incorporates wide higher-grade Jennifer, Maddy and Laura structures – key to ongoing financial studies
- Stacked hangingwall zones deliver volume & geometry
- > Clear potential to expand on maiden Mineral Resource

It can get bigger...





New intercepts since 1st Mineral Resource Est.



Compelling grade & geometry – Jennifer + Maddy + Laura



Laura

- Future mining studies will benefit from robust Jennifer,
 Laura & Maddy mineralised structures:
 - ✓ 17.84 @ 15.95g/t Au & 49m @ 4.57g/t Au
 - √ 42m @ 7.75g/t Au
 - √ 50m @ 4.05g/t Au EOH
 - √ 25.8m @ 6.71g/t Au
 - √ 25m @ 7.88g/t Au
 - √ 59m @ 3.22g/t Au
 - √ 21m @ 5.56g/t Au
 - ✓ 29m @ 4.10g/t Au (Maddy)
- Delineation drilling at south Jennifer (after Mineral Resource estimation) exceeds expectation¹:
 - √ 40m @ 5.06g/t Au
 - / 19m @ 5.90g/t Au
 - √ 12m @ 6.73g/t Au
 - √ 51m @ 2.90g/t Au

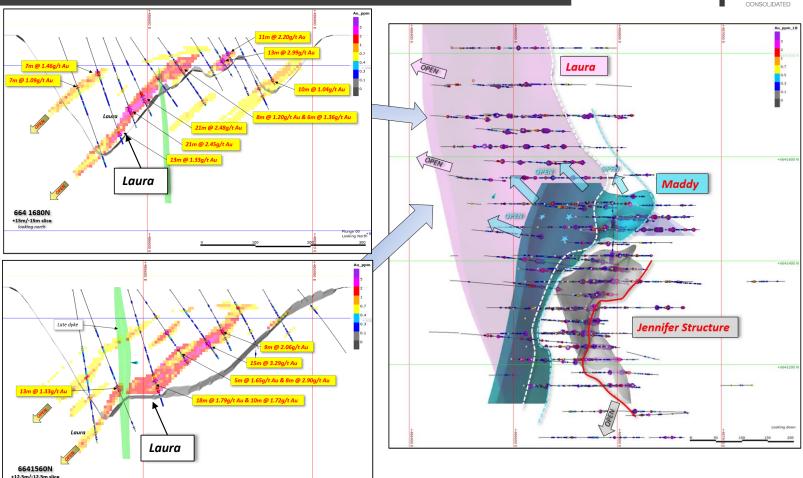
Maddy Laura 664 1410N Jennifer Maddy +12.5m/-12.5m slice Jennifer Structure 11m @ 2.14g/t Au 664 1260N +12.5m/-12.5m slice Jennifer

Note 1. refer to ASX: AOP 3rd December 2019

Compelling grade & geometry – Laura



- Laura mineralised structure + hangingwall surfaces add volume and grade
- True width intercepts:
 - ✓ 28m @ 4.83g/t Au
 - ✓ 18m @ 3.96g/t Au
 - √ 21m @ 2.44g/t Au
 - √ 15m @ 3.29g/t Au
 - √ 17m @ 2.92g/t Au
 - √ 15m @ 2.07g/t Au
- Good continuity, predictablegeometry
- Open to depth and strike




Mineralisation style






Typical altered gneiss RCDLR0184 199-200m 2.79 g/t



Mineralised structures comprise disseminated pyrrhotite +/- chalcopyrite, pyrite
 & variable silicified and biotite +/- chlorite alteration

- > Structures to 30m true width flanked by widespread 0.10-0.50g/t Au anomalism
- ➤ Exceptional grades associated with coarse free Au − control & orientation of high-grade shoots is being determined
- ➤ Metallurgical test work fresh rock material points to +90% recoveries
- > Excellent ground conditions



Visible Au RCDLR0186 187-188m 26.32 g/t



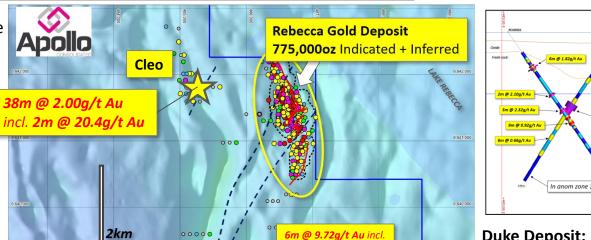
Duke & Duchess = volume + exploration blue sky

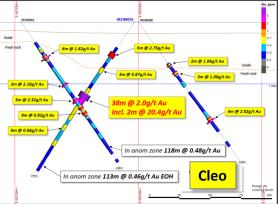


Same style, same corridor, multiple structures

Shallow infill RC drilling to expand and upgrade deposits

Exciting new exploration hits

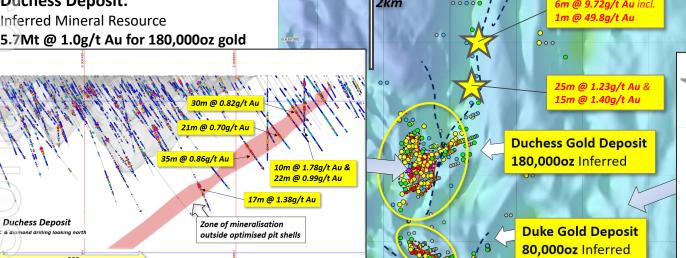




Duchess Deposit:

Inferred Mineral Resource

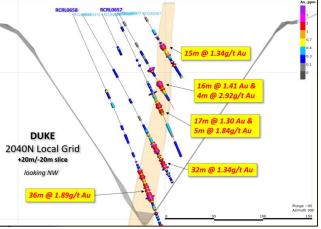
5.7Mt @ 1.0g/t Au for 180,000oz gold



Duke Deposit:

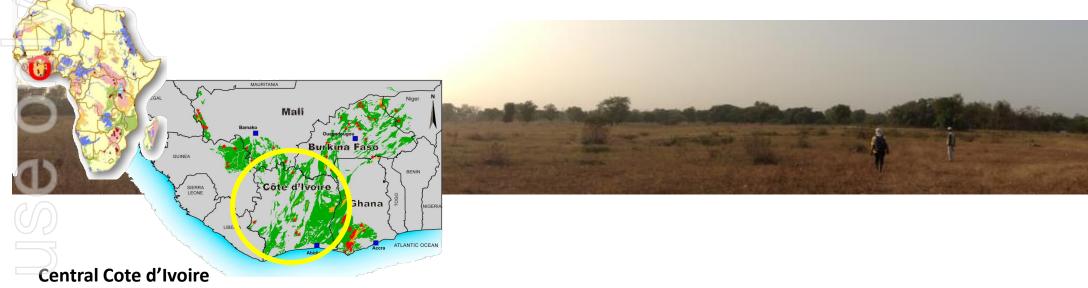
Inferred Mineral Resource

2.3Mt @ 1.1g/t Au for 80,000oz gold



The HIDDEN VALUE





- Apollo subsidiary holds 1.2% NSR over Seguela Gold Project (Roxgold Inc TSX:ROXG)
 - Positive Preliminary Economic Assessment (PEA) April 2020¹ on Indicated Mineral Resources **529,000oz @ 2.3g/t Au** and Inferred Mineral Resources **508,000oz @ 2.90g/t Au** (Total Indicated & Inferred of **1.0Moz gold**)
 - Excellent exploration success, likely to build additional resources ahead of Mining Studies
 - **ROXG development decision expected 2021**




Reasons to Invest

Apollo CONSOLIDATED

- Lake Rebecca Gold Project one of the next generation Eastern Goldfields discovery to development stories
- ✓ Conservative pit-constrained approach to 1st Mineral Resource estimation
 - **+1Moz Mineral Resources** have excellent potential for commercial development, and can grow through drilling
 - Ongoing RC/diamond drilling to upgrade & expand current Resources, ~30,000m/180 RC holes added since February 2020
- Exciting exploration leverage, multiple targets & high-grade potential
- ✓ Working toward next Mineral Resource estimation, then mining studies when
 appropriate
- Undemanding EV/oz peer metrics, BONUS royalty gold interests in West Africa
- ✓ Well-funded with over \$19M cash at 30th September 2020
 - Strong gold asset + exploration news flow into a buoyant sector








APPENDIX 1. JORC (2012) Compliant Mineral Resource¹ Table Feb 2020



	Indicat	ted			Inferred		Indicated & Inferred			
Deposit	Tonnes	Grade g/t	Ounces	Tonnes	Grade g/t	Ounces	Tonnes	Grade g/t	Ounces	
Rebecca	11,700,000	1.5	550,000	7,400,000	0.9	225,000	19,100,000	1.3	775,000	
Duchess				5,700,000	1.0	180,000	5,700,000	1.0	180,000	
Duke				2,300,000	1.1	80,000	2,300,000	1.1	80,000	
	Total Indicated & inferred Mineral Resource						27,100,000	1.2	1,035,000	

Lake Rebecca Gold Project maiden Mineral Resources February 2020. Notes: The Mineral Resources are reported at a lower cut-off grade of 0.5 g/t Au and are constrained within A\$2,250/oz optimised pit shells based on mining parameters and operating costs typical for Australian open pit extraction of deposits of similar scale and geology. All numbers are rounded to reflect appropriate levels of confidence. Apparent differences may occur due to rounding.

Cut-off grades Indicated & Inferred Mineral Resources										
Cut-off	t-off Indicated			Inferred			Indicated & Inferred			
Au Grade g/t	Tonnes	Grade g/t	Ounces	Tonnes	Grade g/t	Ounces	Tonnes	Grade g/t	Ounces	
0.3	13,000,000	1.4	570,000	19,750,000	0.9	540,000	32,750,000	1.1	1,110,000	
0.4	12,550,000	1.4	565,000	17,950,000	0.9	520,000	30,500,000	1.1	1,085,000	
0.5	11,700,000	1.5	550,000	15,400,000	1.0	485,000	27,100,000	1.2	1,035,000	
0.6	10,650,000	1.6	550,000	12,850,000	1.1	440,000	23,500,000	1.3	975,000	
0.8	8,650,000	1.8	535,000	8,650,000	1.2	345,000	17,300,000	1.5	835,000	
1.0	6,950,000	2.0	515,000	5,700,000	1.4	260,000	12,650,000	1.7	700,000	
1.2	5,300,000	2.2	490,000	3,550,000	1.6	185,000	8,900,000	2.0	570,000	



Rebecca, Duchess and Duke A\$2,250 pit constrained Mineral Resources by Resource Category at varying gold cut-off grade. All numbers are rounded to reflect appropriate levels of confidence. Apparent differences may occur due to rounding.

Note 1. The information on the Lake Rebecca Gold Project JORC (2012) Compliant Mineral Resource is extracted from ASX: AOP 10th February 2020 "+1.0Moz Maiden Mineral Resources Lake Rebecca". Detailed information on the Mineral Resource estimation is available in that document. Refer to Apollo Consolidated website (www.apolloconsolidated.com.au) and at the ASX platform.