



# Monthly net tangible asset (NTA) backing per share and top 20 investments as at 30 November 2021

	Before Tax*	After Tax*
30 November 2021	\$3.65	\$3.11
31 October 2021	\$3.63	\$3.09

The before and after tax numbers relate to the provision for deferred tax on the unrealised gains in the Company's investment portfolio. The Company is a long term investor and does not intend disposing of its total long term investment portfolio. Under current Accounting Standards, the Company is required to provide for tax on any gains that may arise on such a theoretical disposal, after the utilisation of brought forward losses.

Key benefits

Australian equities.

over the long term.

Low-cost investing.

in shares.

## Key facts

Investment objectives: Mirrabooka aims to provide medium to long term investment gains through holding core investments in selected small and medium sized companies (companies which fall outside the S&P/ASX 50 Leaders Index) and to provide attractive dividend returns to shareholders from these investments.

Benchmark: Combined S&P/ASX Mid 50 and Small Ordinaries Accumulation Indices.

Size of portfolio: \$666.2 million at 30 November 2021.

Management cost: 0.50 per cent, no performance fees.

Investment style: long-term, fundamental, bottom-up.

Suggested investment period: five years to 10 years or longer.

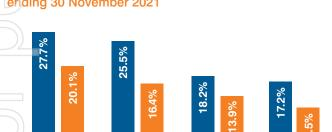
Net asset backing: released every month with top 20 investments.

Listed on ASX: code MIR.

1 year

Net asset per share growth plus

dividends, including franking



5 years

#### Portfolio performance percentage per annum-periods ending 30 November 2021

#### Figures assume an investor can take full advantage of the franking credits Past performance is not indicative of future performance

3 years

Release authorised by Matthew Rowe, Company Secretary

Mirrabooka Investments Limited (MIR) - ABN 31 085 290 928

Level 21, 101 Collins Street, Melbourne Victoria 3000 (03) 9650 9911 | invest@mirra.com.au | mirra.com.au

#### Share Registrar

10 years

S&P/ASX Mid Cap 50 and

Indices, including franking

Small Ordinaries Accumulation

Computershare Investor Services Pty Ltd investorcentre.com.au

1300 653 924 (in Australia) +61 3 9415 4342 (outside Australia)

## Share price premium/discount to NTA

Shareholder meetings on a regular basis.

Diversified portfolio primarily of ASX-listed

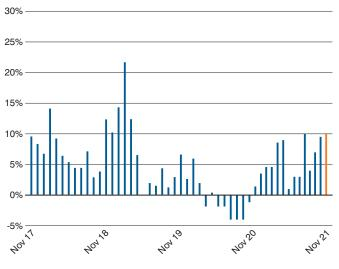
investment and management team.

Tax-effective income via fully franked dividends.

Consistent after tax paid investment returns achieved

Professional management and an experienced Board,

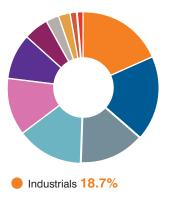
Ease of investing, transparent ASX pricing, good liquidity



### Top 20 investments valued at closing prices at 30 November 2021

	rtfolio facts		
Тор	20 investments valued at closing prices at 30		
		Total Value \$m	% of Portf
1	Mainfreight	43.6	
2	ARB Corporation	31.3	
3	Macquarie Telecom Group	29.5	
4	IRESS	22.7	
5	Pinnacle Investment Management Group	20.3	
96	Reece	19.4	
7	James Hardie Industries	19.0	
8	Breville Group	18.0	
9	FINEOS Corporation Holdings	17.2	
10	Carsales.com	16.5	
11	AUB Group	16.2	
12	Netwealth Group	16.2	
13	ResMed	15.8	
14	Seek*	13.3	
15	Fisher & Paykel Healthcare Corporation	13.2	
16	ALS	12.5	
17	Lark Distilling	11.9	
18	Invocare	11.6	
19	PEXA Group	11.5	
20/	Objective Corporation	11.4	
Tota	1	371.1	
Asa	percentage of total portfolio value (excludes cash)		57

Investment by sector at 30 November 2021



- Consumer Discretionary 17.6%
- Information Technology 13.8%
- Other Financials 13.5%
- Communication Services 12.1%
- Healthcare 8.8%
- Materials 5.6%
- Cash 3.6%
- Real Estate 2.7%
- Consumer Staples 2.6%
- Energy 1.0%

#### Important Information

This information has been prepared by Mirrabooka Investments Limited (MIR) (ABN 31 085 290 928) and is provided by Australian Investment Company Services Limited, holder of Australian Financial Services Licence 303209 (Provider). To the extent that this information includes any financial product advice, the advice is of a general nature only and does not take into account any individual's objectives, financial situation or particular needs. Before making an investment decision an individual should assess whether it meets their own needs and consult an appropriately licensed financial adviser. The information contained in these materials have been prepared in good faith. However, no warranty (express or implied) is made as to the accuracy, completeness or reliability of any statements, estimates or opinions or other information contained in these materials (any of which may change without notice) and to the maximum extent permitted by law, the Disclosers disclaim all liability and responsibility (including, without limitation, any liability arising from fault or negligence on the part of any or all of the Disclosers) for any direct or indirect loss or damage which may be suffered by any recipient through relying on anything contained in or omitted from these materials. A copy of the relevant Financial Services Guide can be found on Mirrabooka's website: www.mirra.com.au